# V.D.M SCHOOL, JASSOWALA HOLIDAY HOMEWORK

**CLASS - IV (SESSION: 2023-24)** 



The holiday season is a perfect time to reflect on blessings and take out ways to make life better for those around us".

The objective of holiday homework is to enable our kids work independently and also to improve their academic skills.

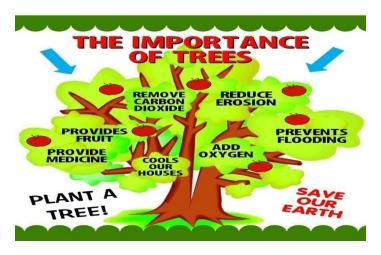
Here are few suggestions for parents:-

- Make sure that you are spending quality time with your wards. It is very important to keep their anxiety at minimum.
- **4**Giving them small responsibilities in household chores will aid them to be independent.
- **Teach** them the importance of moral values in their life.
- **Motivate them to read good books.**
- **Lesson Lesson** Lesson Lesson

Holiday Homework is an interesting way to utilise the time in the most fruitful way. Wish you all a fun filled, safe and healthy holidays ahead!


#### Subject- English

1. <u>(WRITING SKILL) PARAGRAPH WRITING</u>- Write a short Paragraph on the topic 'Importance of Trees' (60-80 words)



- 2. (CREATIVE SKILL) WORD TRAIN- Make at least 20 new words with the last letter of the former word.
- e.g. Adventure > Examination > Near > Rest > Topic ........
- 3. (READING SKILL) LET'S READ-Read any one story book of any one of the given author
  - (R.K.Narayan, Ruskin Bond, Alexander Ruskin, Rupa Gupta, APJ Kalam,
- J.K Rowling, Rabindra Nath Tagore )and write the following:
  - Name of the story-
  - Author-
  - Write about your favourite Character and why (60-80 words)-
  - Moral of the story-
- 4. <u>(SPEAKING SKILL) Let's Talk</u> Prepare the conversational sentences given by the teacher.

Note-All work will be done in English note-book.



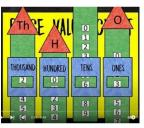
- "जल संरक्षण " विषय पर पोस्टर बनाकर दो स्लोगन लिखिए। यह कार्य ए 4 शीट पर कीजिए तथा रंग भरकर फ्रोल्डर में रखिए।
- 2. A -4 शीट पर गाँधी जी का चित्र चिपकाकर उनके विषय में पाँच पंक्तियाँ लिखिए।
- 3. समाचार पत्र या कहानी की किताब से दस बिंदु तथा दस चँद्रबिंदु वाले शब्द ढूँढकर लिखिए तथा उनका वाक्य में प्रयोग कीजिए।
- 4. घर में मौजूद किन्हीं पाँच पुल्लिंग और पाँच स्त्रीलिंग घरेलू वस्तुओं के नाम लिख कर उनका वाक्य में प्रयोग कीजिए।

नोट – कक्षा में अब तक कराए गए कार्य को दोहराइए तथा लिखने का अभ्यास कीजिए। प्रश्न 1 और 2 A-4 शीट पर करना है , 3 और 4 हिंदी कॉपी में करना है ।

### **Subject-Mathematics**

Q1 Take any 6- digit numbers and make a Place Value Foldable or Place Value chart. Refer to the picture below. Link for chart is given below. .( Do in Scrap book)





https://www.youtube.com/watch?v=gvDPDMkcwLk&ab channel=LearningNotebook

Q2 Take an old calendar. Cut out any 6- digits from it and paste it on an A-4 size sheet. Form the smallest and the greatest 6- digit number using those digits. Now, find the sum and the difference of the numbers formed above. (Do in Scrap book)

Q4 Do practice of the chapter 1 and 2 in your rough copy.

Q5 Learn the multiplication tables from 2 to 20

# <u>Subject-E.V.S</u>

#### Note-: Do Q2 and Q3 neatly in SCRAB BOOK.

- 1. The World Environment Day is on 5<sup>th</sup> June. Adopt a plant near your house or grow a plant in a pot and place it in your house. Do the following to take care of your potted plants.
- a. Water your plant daily.
- b. Keep the plant near window for proper sunlight.
- c. Provide it good manure.



2. Create a beautiful greeting card using dried leaves and flowers. Write a slogan about save plants inside the card.

Click on Link for more ideas

https://images.app.goo.gl/kEUr25ezej9ZDtp8A

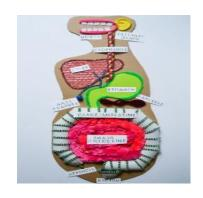
3. Make human digestive system using materials available at your home.

Click on Link for more ideas

https://images.app.goo.gl/DpgbJB3yar9jeSnY7

- 4. Revise chapters 1 and 2.
- 5. Read Ch-3 Flowers and Fruits thoroughly and then underline the difficult words.





# Subject: General Knowledge

#### Note- Do all homework in GK copy.

- 1) Write the state and capitals of different states of India including the union territories.
- 2) Write the name of all Presidents of India after Independence.
- 3) Write the name of 10 historical monuments of Delhi.

# Subject - Art & craft

- 1. Make any one bird Painting with the help of wax colour.
- 2. Make any one nature Painting with the help of wax colour.
- 3. Make any one craft with the help of colour sheet.

## Subject - Computer

Q1. Enjoy the video at the given link:https://youtu.be/e0rYO5YI7kA

You will understand the working of 3d printers.

- Q2. Draw and colour the secondary storage devices(CD and Pen drive) in your notebook.
- Q3. Draw and colour the Tux paint icon in notebook.

